



TRAINING CEN & CENELEC NEWLY APPOINTED TECHNICAL BODY OFFICERS

Submission interface (SI)



Mélanie HERFURTH

Project Manager – PMO



Sébastien SIMON

Project Manager – Production

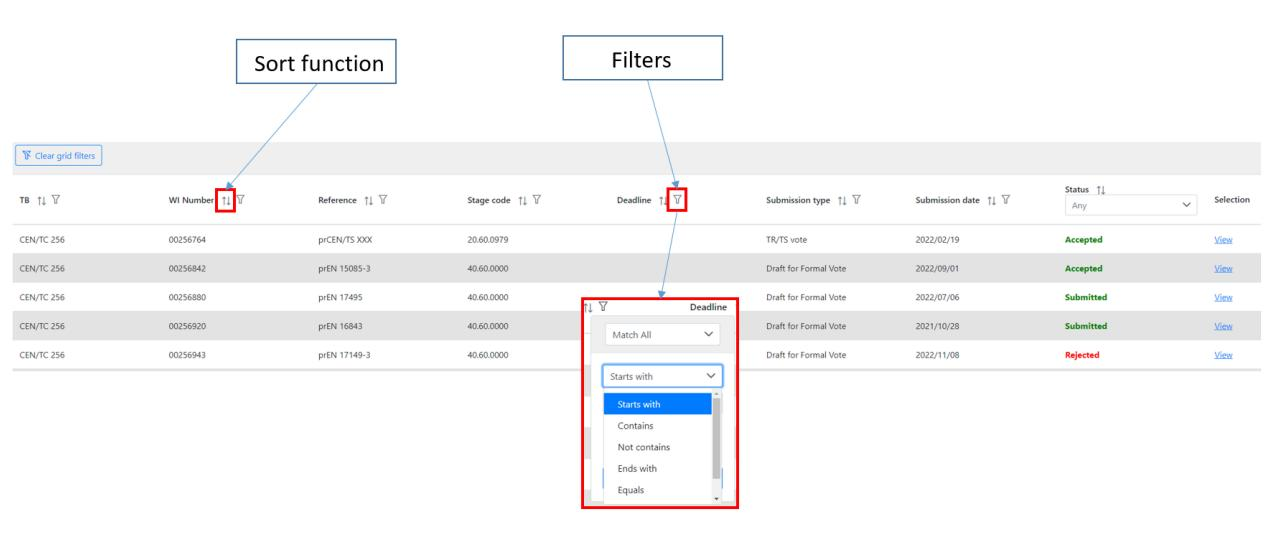
SI: Access



- ► Application:
 - ▶ Direct link: https://submissioninterface.cencenelec.eu/
 - ► CEN & CENELEC Expert Areas > Applications & Services
- ► Login:
 - ► ISO/CEN credentials
 - ► IEC/CENELEC credentials
- ► Access roles:
 - ► CEN: Secretary & Secretary Support
 - ► Allocated by CCMC or National Admin (GD)
 - ► CENELEC: Secretary & Acting Secretary & Assistant Secretary (EMS)
 - ► Allocated by CCMC

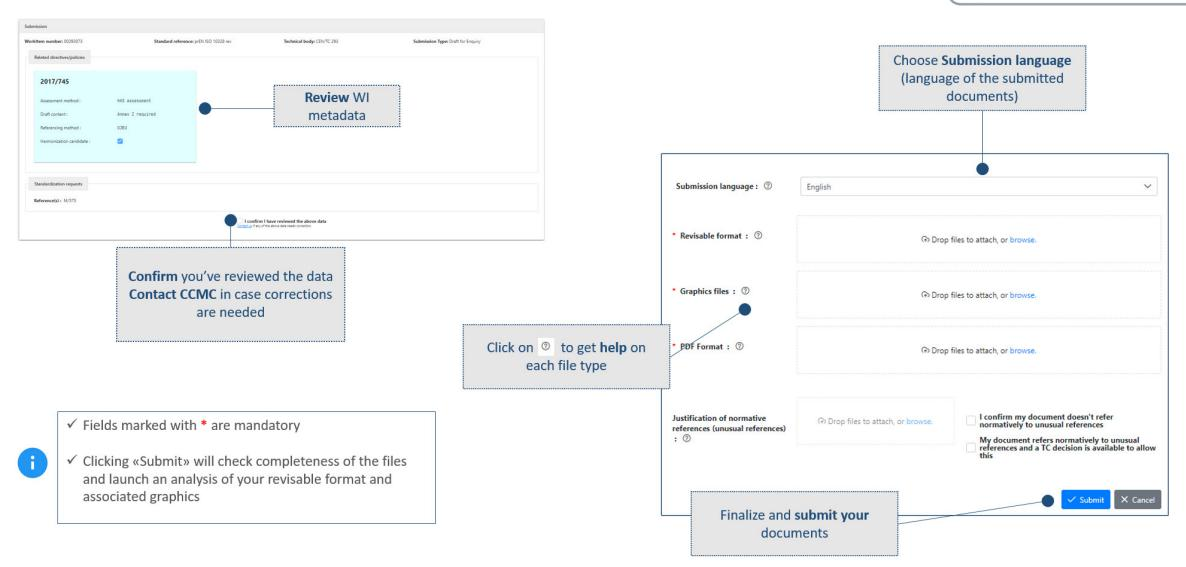
SI: Homepage





SI: Submitting files





SI: Status - Correction



View the status of a submission

From the *Home* screen, filter WIs based on submission status:

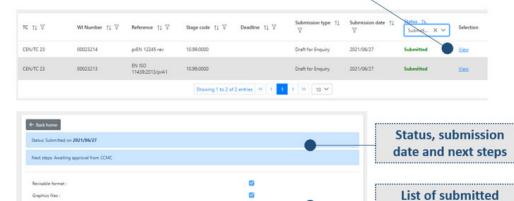
Submitted - files have been submitted to CCMC

Accepted – submitted files have been accepted by CCMC

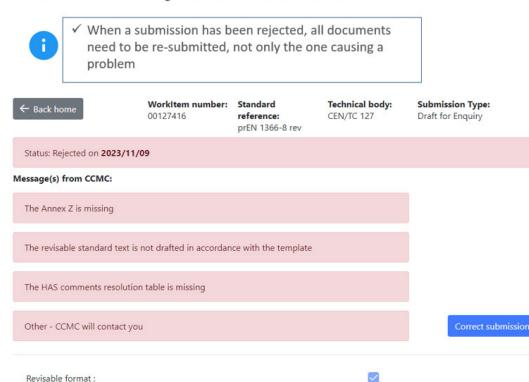
Rejected – there was a problem with submitted files



Click on View to see the details of your submission



Correct a rejected submission



documents

Graphics files:

PDF Format:

Others:

Identification of patents:

Justification of normative references (unusual references):

Image Quality Check (IQC)



- Access
 - https://iqc.cencenelec.eu/
 - ► CEN & CENELEC Expert Areas > Applications & Services > More applications
 - ▶ Projex-Online



IQC - Requirements (CEN)



- Naming convention
 - ▶ 0001, 0001a, a001, tbl1_1, cl3_1
 - No spaces nor symbols
- Format
 - ► TIF only
 - ▶ Resolution of 600 dpi, scaling of 100%, no layers (lzw or CCITT4)
 - ► Size of maximum 170mm x 250mm (or 250mm x 170mm)
- ► Inserting/linking pictures
 - ▶ Insert>Picture>"0001">Insert and Link
 - ▶ This enables the figures to be viewed and processed on any computer
 - ▶ Do not rename the figures after having inserted them, otherwise the links will be broken
- Equations
 - MathType
 - ► Built-in Word Equation Tool

IQC - Requirements (CENELEC)



- ▶ Preferably the same as CEN
- ►When not possible
 - ► Copy/paste or drag/drop
 - ▶"Insert Picture" triggers IQC



Thank you! Need help?



- Guidance
 - ► BOSS <u>CEN-CENELEC</u>
 - Preparation and Submission of files
 - ► Expert Area Trainings & Materials
 - ► CEN-CENELEC Submission Interface User Guide
 - CEN-CENELEC Image Quality Check Guidance
- Helpdesk
 - production@cencenelec.eu
 - ► Feedback, questions & issues